
## Everest 600/Encore

## **Everest Printer Printhead Stuck in Raised Position**

Issue: The printer printhead is stuck in a raised position, causing an obstruction to removal/installation of ribbons.


Resolution: Perform Everest Diagnostics Test 3 to return the printhead to its lowered position.


- 1. Boot the printer in Diagnostics mode.
  - a. Disconnect the **Power Cable** from the back of the Everest printer.
  - b. Set the Mode Switch to position 3.



c. Reconnect the **Power Cable**.

- 2. Run Everest Diagnostics test 8.
  - a. On the front of the printer, press and release the operator button 7 times, then press and hold on the 8th press.
  - b. The printhead will raise and lower. *Note:* The printer cover must be closed for this test to run.





- 3. Boot the printer into normal operating mode.
  - a. Disconnect the **Power Cable** from the back of the Everest printer.
  - b. Set the **Mode Switch** back to position 2.
  - c. Reconnect the **Power Cable**.